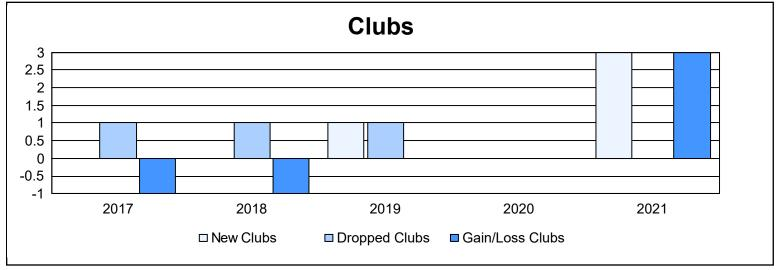
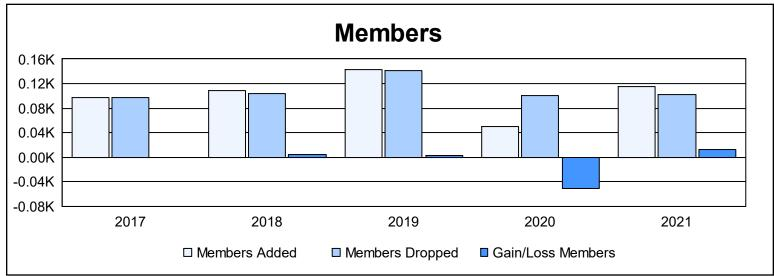
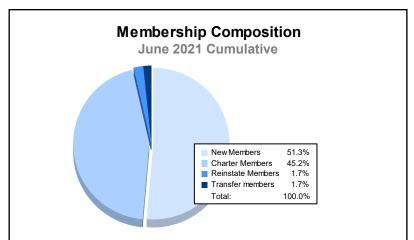
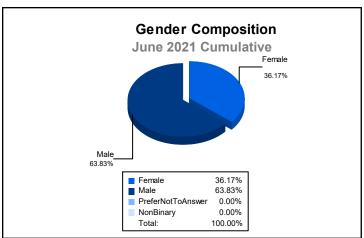
District 11 C2 As of June 2021 Cumulative

Year	New Clubs	Dropped Clubs	Gain/ Loss Clubs	New Members	Charter Members	Reinstate Members	Transfer Members	Total Member Added	Total Members Dropped	Gain/ Loss Members
2016-2017	0	1	-1	89	2	1	5	97	97	0
2017-2018	0	1	-1	103	0	3	2	108	104	4
2018-2019	1	1	0	99	24	15	5	143	141	2
2019-2020	0	0	0	47	0	1	2	50	101	-51
2020-2021	3	0	3	59	52	2	2	115	102	13
Average	1	1	0	79	16	4	3	103	109	-6









MBR0065 Page 2 of 2 8/17/2021 9:40:52AM